## **ALL INDIA INDUCTION FURNACES ASSOCIATION**



### Voice of Indian Sustainable Steel Manufacturing Sector ISSUE No. 3, March 2024

#### NEWSLETTER

VOL. No. XXIV

### **EDITORIAL BOARD**

Shri Yogesh Mandhani President Shri Kamal Aggarwal Hon. Secretary General Shri Gopal Gupta President Emeritus Shri K K Garg Zonal Chairman, Northern Shri Saurabh Mishra Zonal Chairman, Eastern Shri Dinesh Agarwal Zonal Chairman, Western Shri Suman Saraf Zonal Chairman, Southern Shri Ramesh Agarwal Zonal Chairman, Central

#### What's Inside

- Hardenable Steel Grades Produced from Indian Induction Furnace Units
- Alloy & Special Steel Production from Electric **Induction Furnace** For Manufacture of Mining Equipments
- List of Energy Saving Equipment



### मारे सभी सदस्यों को होली की हार्दिक शुभकामनाएँ

### AIIFA SECRETARIAT:

504, Pearls Omaxe, Tower-1 Netaji Subhash Place, Pitampura Delhi-110034. INDIA Tel: 011-42725051/27351345 M: 9810410186/9810410815 Email: aaiifa6@gmail.com Website: www.aaiifa.org Twitter: SteelEx AllFA Instagram: steelex aiifa Facebook: SteelEx AllFA

YouTube: AIIFA NEWS

BHUPINDRA MACHINES (P) LTD. An ISO 9001 & 14001 Certified




## INDIA'S LEADING MANUFACTURER OF SLAG CRUSHER & **ZORBA SORTING PLANT**

#### PRODUCT RANGE

- JAW CRUSHER (SINGLE & DOUBLE TOGGLE)
- OVER BAND SUSPENDED
- MAGNET (ELECTRO/PMT) HI-POWER MAGNETIC PULLEY
- ROLLER CRUSHER
- **VIBRATING SCREEN &** VIBRATING FEEDER
- VERTICAL SHAFT IMPACTOR **GRINDING MILL**
- MATERIAL HANDLING BELT CONVEYOR SYSTEM BALL MILL DRUM









🕐 B-586. Phase-III. New Focal Point. Mehta Road. Amritsar Punjab 143010 🛇 +91 98782 46000 | 98150 73454

- 🖻 slagorusher@gmail.com www.slagerusher.com
- 🖻 zorbasortingplant@gmail.com www.zorbasorting.com















### ELITE STEELS PVT. LTD.

Manufacturer of EOT Cranes, Electromagnets and Electro-hydraulic Grabs Plot no. 13 & 14, Sector 25, Faridabad -121004 (Haryana) INDIA Tel. +91-1292233170, 2232555 Mob. +91-9350360636 Email. info@elitecranes.com, marketing@elitecranes.com

### **REGIONAL OFFICES:**

Delhi (HO): +91-9873355019 Chennai: +91-9890003480 Kolkata: +91-9711302262 Pune: +91-9311803902

### www.elitecranes.com



## sentra.world Decarbonising Steel Manufacturing

Measure, Report, Certify and Reduce CO<sub>2</sub> Emissions



- sentra.world
- 🖂 contact\_us@sentra.world
- 📎 +91 9667233899





### **YOUR ONE-STOP SUPPLIER FOR ALL NEEDS**



**Sintering Pre Heater** 



**Electromagnet** 



**Cable Reeling Drum** 



#### **EOT Crane**



### **Spare Parts & Accessories**

- Sintering Pre Heater
- Ladle Pre Heater
- Tundish Pre Heater
- Scrap Lifting Circular Electromagnets
- Billet and Bars Lifting Rectangular Electromagnets
- Scrap Lifting Elliptical Electromagnets
  - Cable Reeling Drum
  - Lining Vibrators
  - Electrical Control Panel
    - Single Girder EOT Crane
    - Double Girder EOT Crane
    - Spare Parts & Accessories of EOT Cranes
    - Spare Parts & Accessories For Induction Furnace

Manufacturer & Exporters of EOT Cranes, Scrap Lifting Circular Electromagnets, Billets & Bar Lifting Rectangular Electromagnets, Induction Furnace Electric Sintering Heater, Ladle Electric Pre-Heater, TundishElectric Pre-Heater & All Components and Accessories related to EOT Cranes, Electromagnet & Steel Industries.

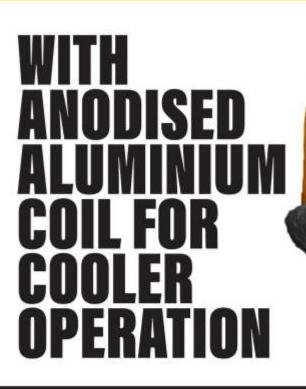


 Works Office
Plot No-11, Nichi Mangali, Chandigarh Road, Ludhiana – 141123, Punjab, India Phone +91 7626938310 +91 7626918013 +91 8700055427 Email Iiftline8013@gmail.com info@liftlinecranes.com sale.liftline@gmail.com Website www.liftlinecranes.com



### ELEKTROMAG MAGNETIC LIFTING SOLUTIONS

E



FOR BUNDLE





For more details

#### **ELEKTROMAG DEVICES PVT. LTD.**

"Unique" 4th Floor, Off Veer Savarkar Marg, Prabhadevi, Mumbai - 400025. T 91 22 6662 4444. F 91 22 6662 4445

Email:magnets@elektromag.com | Website:www.elektromag.com | www.elektrofol.com

Hardenable Steel Grades Produced from Indian Induction Furnace Units

#### Kamal Aggarwal Hon. Sec. General, AllFA

Introduction-By far the largest tonnage of low cost special steels produced globally for various applications in engineering and manufacturing industries are in the types containing carbon generally 0.25 to 0.55%, or even less than 0.25% C, and usually given treatment of hardening and tempering to achieve high strength and toughness. Properties. Products from steel produced from Indian Induction Furnaces are supplied to various customers the hardenable steel grades.

Elements, normally, added during melting of carbon steel in induction furnace either singly or in combination/s are added - Manganese (Mn), Silicon (Si), Nickel ((Ni), Chromium (Cr), Molybdenum (Mo), V)anadium (V), Aluminum(Al) and Boron(B) etc. in these low and medium carbon steels to enhance the properties after quenching and tempering. Application wise, these alloy added steels are ordinarily quench-hardened and tempered to the level of achieving hardness, strength desired.

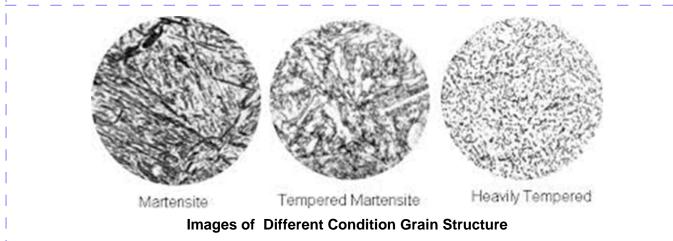
Even though the strength level at which the steel is used may be as low as, or lower than, that which could be achieved by the microstructure (fine pearlite or upper bainite) developed by a simple cooling after completion of forging or rolling operations by normalizing, still steel products are quench-hardened and tempered, which directly or indirectly reflec the engineering and economic basis of the demand for these types of steel.Grades can be hardened and tempered –

However, Low-alloy and low-carbon steel react best during the case hardening process. Highcarbon steels can be case hardened, but special steps need to be adhered to in order to ensure the hardening process doesn't affect the inner core.The microstructure (tempered martensite or bainite) produced by quenching and tempering these alloy steels is characterized by a greater toughness or capacity to deform without rupture at any strength level. Similarly, under the adverse state of stress below a notch in bending, the tempered martensite may flow considerably at a testing temperature far below that at which a pearlitic steel of equal strength would break in a brittle manner; the Charpy or Izod values are thus improved.

The basic phenomenon of developing of favorable microstructure by heat treatment is manifested in plain carbon steels, but only in small sections; thus the most important effect of the alloying elements in these steels is to permit the attainment of this microstructure, and the accompanying superior toughness in larger sections.


Importance of micro-structure of steel products - The microstructures of iron and steels is complicated and diverse which is influenced by composition, homogeneity, heat treatment, process and section size. Microstructure of castings looks different than those of the wrought products even if the composition is same and even if the same heat treatment is given. Pure iron is polymorphic. Two allotropic phases exist for pure iron in solid state depending on the temperature.

One is bcc (body centered cubic) and the other is fcc (face centered cubic). The bcc crystalline form is stable until a temperature of 912 deg C when it is transformed to fcc. The ?-iron remains stable until 1394 deg C, and then it reverts to bcc structure-iron is stable until the melting point of 1538 deg C. High purity iron is very weak. The ability of iron to accommodate heavy interstitials, namely carbon and nitrogen, is mostly responsible for the strength and the hardening effects. Hardening process changes the microstructure of the steel. the hardening process improving uniformity of the ferritic-pearlitic microstructure, and this fine grained structure induces the steel have both high strength and good toughness.



Martensite results from quenching medium- or high-carbon steel. Tempering reduces martensite grain size. Fine-grained martensite are more ductile and tough when compared to coarsegrained ones.

Austentic grain size is five or finer according to the McQuaid Ehn test as detailed in ASTM Standard E112, Standard Test Methods for determining Average Grain Size which is not same as 'as rolled' grain size or 'as quenched' grain size. For specification and engineering purposes, manufacturers talk about austenitic grain size.



Fine Grained steels are more ductile than coarse grained as Coarse Grained steels have slightly higher tensile and yield strengths than Fine Grained steels. Fine Grain steels are less susceptible to grinding cracks,Less distortion in heat treatment, Higher ductility at the same hardness, Higher impact strength at the same hardness, Higher elastic ratio, Higher % elongation

Pearlite is usually formed during the slow cooling of iron alloys, and can begin at a temperature of 1150°C to 723°C, depending on the composition of the alloy. It is usually a lamellar (alternate plate) combination of ferrite and cementite (Fe 3C).

The microstructure of a steel is a fundamental aspect that determines its properties and mechanical behavior referring to the grain and phases that make up steel which are made up of iron atoms and other alloying elements, arranged in a crystalline structure. The shape and size of the grains, as well as the distribution of the phases, directly influence the mechanical properties of the steel products.

Austenite was originally used to describe an ironcarbon alloy, in which the iron was in the facecentred-cubic (gamma-iron) form. It is now a term used for all iron alloys with a basis of gamma-iron. Austenite in iron-carbon alloys is generally only evident above 723°C, and below 1500°C, depending on carbon content. However, it can be retained to room temperature by alloy additions such as nickel or manganese.

Similarly, ferrite was a term originally used for ironby diffusion. This can begin within a temperature range of 900°C to 723°C, and alpha-ferrite is evident to room temperature. Delta ferrite is alternate plate) combination of ferrite and cementite (Fe3C). It is formed by eutectoid decomposition of austenite upon cooling by diffusion of C atoms, when ferrite and cementite grow contiguously, C precipitating as Fe3C between laths of ferrite at the advancing interface, leaving parallel laths of Fe and Fe3C which is pearlite. the high temperature form of iron, formed on cooling low carbon concentrations in ironcarbon alloys from the liquid state before transforming to austenite. In highly alloyed steels, delta ferrite can be retained to room temperature.

Pearlite is usually formed during the slow cooling of iron alloys, and can begin at a temperature of 1150°C to 723°C, depending on the composition of the alloy. It is usually a lamellar (carbon alloys, in which the iron was in the body-centred cubic (alpha- or delta-iron) morphology, but is now used for the constituent in iron alloys, which contains iron in the alpha- or delta-iron form. Alpha ferrite forms by the slow cooling of austenite, with the associated rejection of carbon

Martensite is formed in steels when the cooling rate from austenite is sufficiently fast. It is a very hard constituent, due to the carbon which is trapped in solid solution. Unlike decomposition to ferrite and pearlite, the transformation to martensite does not involve atom diffusion, but rather occurs by a sudden diffusionless shear process. The term is not limited to steels, but can be applied to any constituent formed by a shear process which does not involve atom diffusion or composition change.

The martensite transformation normally occurs in a temperature range that can be defined precisely for a given steel. The transformation begins at a martensite start temperature (Ms), and continues during further cooling until the martensite finish temperature (Mf) is reached. Ms can occur over a wide range, from 500°C to below room temperature, depending on the hardenability of the steel. The range M (start) to M (finish) is typically of the order of 150°C. Many formulae have been proposed to predict the martensite start temperature. Most are based on the composition of the steel.

The most common phases in the microstructure of steel is ferrite, which has a body-centered cubic structure. Ferrite is soft and ductile, making it suitable for applications requiring high toughness. Another important phase is pearlite, which forms when ferrite cools and combines with carbon to form iron carbides. Perlite is harder and more resistant, but less ductile.

Alloying Elements Dissolved in Austenite -Alloying elements are used to alter the mechanical and chemical properties of steel to give them advantages over standard carbon steel. While there are many alloying elements used to achieve various enhanced properties, certain elements are much more common than others. Alloy steel is a type of steel alloyed with several elements such as molybdenum, manganese, nickel, chromium, vanadium, silicon, and boron. These alloying elements are added to increase strength, hardness and toughness.

The general effect of elements dissolved in austenite is to decrease the transformation rates of the austenite at subcritical temperatures. The only one among the common alloying elements to behave exceptionally in this regard is cobalt. Since the desirable products of transformation in these steels are martensite and lower bainite, formed at low temperatures, this decreased transformation rate is essential; it means that pieces can be cooled more slowly, or larger pieces can be quenched in a given medium, without transformation of austenite to the undesirable high-temperature products, pearlite or upper bainite.

This function of decreasing the rates of transformation, and thereby facilitating hardening to martensite or lower bainite, is known as hardenability and is the most important effect of the alloying elements in these steels. Thus, by increasing hardenability the alloying elements greatly extend the scope of enhanced properties in hardened and tempered steel to the larger sections involved in many applications.

The several elements commonly dissolved in austenite prior to quenching, increase hardenability in approximately the following ascending order: nickel, silicon, manganese, chromium, molybdenum, vanadium and boron. The effect of aluminum on hardenability has not been accurately evaluated. But at 1% Al, as used in "nitralloy" steels, the effect on hardenability seems to be relatively small. Further, it has been found that the addition of several alloying elements in small amounts is more effective in increasing hardenability than the addition of much larger amounts of one or two.

In order to increase hardenability effectively, it is essential that the alloying elements are dissolved in austenite. The steels containing the carbideforming elements - chromium, molybdenum and vanadium - require special consideration in this respect. These elements are present predominantly in the carbide phase of annealed steels, and such carbides dissolve only at higher temperatures and more slowly than iron carbide. Since the basic function of the alloying elements in these steels is to increase hardenability, the selection of steel and the choice of suitable austenitizing conditions should be based primarily on the assurance of adequate hardenability. More than adequate hardenability is rarely a disadvantage, except in cost.

Since the alloying elements have the general effect of lowering the temperature range at which martensite is formed, the thermal and transformational stresses set up during quenching tend to be greater in these alloy steel parts than those involved in quenching the necessarily smaller sections of plain carbon steels. In general, this means greater distortion and risk of cracking.

The alloying elements, however, have two functions that tend to offset these disadvantages. The first and probably the most important of these functions is that of permitting the use of lower carbon content for a given application. The decrease in hardenability accompanying the decrease in carbon content may be offset very readily by the hardenability effect of the added alloying elements, and the lower-carbon steel will exhibit a much lower susceptibility to quench cracking.

This lower susceptibility results from the greater plasticity of the low-carbon martensite and from the generally higher temperature range at which martensite is formed in the lower-carbon materials. Quench cracking is seldom encountered in steels containing 0.25% C or less, and the susceptibility to cracking increases progressively with increasing carbon content.

The second function of the alloying elements in quenching is to permit slower rates of cooling for a given section, because of increased hardenability, and thereby generally to decrease the thermal gradient and, in turn, the cooling stress. It should be noted, however, that this is not altogether advantageous, since the direction, as well as the magnitude, of the stress existing after the quench, is important in relation to cracking.

In order to prevent cracking, the surface stresses after quenching should be either compressive or at a relatively low tensile level and, under certain circumstances, lowering the cooling rate may lead to increased tensile stresses at the surface, thus increasing the tendency to crack. In general, though, unless a study of the particular piece being quenched indicates that it falls within this category of increased susceptibility with decreased quenching rates, the use of a less drastic quench suited to the hardenability of the steel will result in lower distortion and greater freedom from cracking.

Furthermore, the increased hardenability of these alloy steels may permit heat treatment by "austempering" or "martempering", and thereby the level of adverse residual stress before tempering may be held to a minimum. In "austempering", the work piece is cooled rapidly to a temperature in the lower bainite region and is allowed thereafter to transform, completely at some chosen temperature. Since this transformation occurs at a relatively high temperature and proceeds rather slowly, the stress level after transformation is quite low and distortion is held to a minimum.

**Role of Alloying Elements in Tempering** -Hardened steels are softened by reheating, but this effect is not the one actually sought in tempering. The real need for increasing the capacity of the piece is to flow moderately without fracture, and this is inevitably accompanied by a loss of strength. Since the tensile strength is very closely related to hardness in this class of steels, as heat-treated, it is satisfactory to follow the effects of tempering by measuring the Brinell or Rockwell hardness. The statistical mean of the relationships among.

Steels with 0.45% C with increase in the tempering temperature, for one hour. Somewhat shorter or longer intervals at temperature would show little difference in hardness values.As a first approximation, the softening pattern of steels similar but differing in carbon content through the range from 0.25 to 0. 55% C .The effect of carbon content on the hardness of the tempered steels is much greater for the lower tempering temperatures than for 649oC and higher, and that the effect likewise decreases when there is more than 0.50% C.

Chromium, molybdenum and vanadium, on the other hand, which migrate to the carbide phase when diffusion is possible, bring about a retardation of softening, particularly at the higher tempering temperatures. These elements do not merely raise the tempering temperature; when they are present in higher percentages, the rate of softening is no longer a continuous function of the tempering temperature. That is, the softening curves for these steels will show a range of tempering temperature in which the softening is retarded or, with relatively high alloy content, in which the hardness may actually increase with increasing tempering temperature. This characteristic behavior of the alloy steels containing the carbide-forming elements is known as "secondary hardening" and results presumably from a delayed precipitation of fine alloy carbides.

### Alloy & Special Steel Production from Electric Induction Furnace For Manufacture of Mining Equipments

P. Mishra Sr. Executive Director, AllFA







Activities in Mine with Steel Equipments



Introduction:- Modern processing in mines involve prospecting for ore bodies, analysis of the profit potential of a proposed mine, extraction of the desired materials, and final reclamation or restoration of the land after the mine is closed. Mining is the removal or extraction of minerals and metals from underground. Some materials mined are iron ore, gold, coal, etc. The mining industry requires a lot of custom-made equipment. Steel, alloy steels fabricated are perfect for the mining industry.

Operational activities are carried out by safe working with a team of man-machine-and computerized equipment. Steel products in various grades are used in the equipment and machineries to make vehicles in mining industry rather than use of other metal like aluminum. Steel is used to manufacture tools & tackles, conveying & transportation throughout the mining industry and has been developed to have high wear, fatigue resistance, and high hardness, strength. With high tensile strength and high wear resistance, steel equipment can be used multiple times in mining without material depreciation.


Ideal Properties of Steel Best Suited for Mine Applications – Mining grade steel is generally stronger and more durable than aluminum for making it suitable for heavy-duty applications. Because of high melting point of steel compared to aluminum, more heat-resistant and less likely to warp or deform at high temperatures. Steel is also more resistant to impact and fatigue than aluminum, which makes it suitable for use in vehicles and other machinery that undergo constant stress and wear in handling mining products either during mining excavation or processing activities in mine also as low cost product than aluminum and widely used for large scale manufacturing process in mines. Steel Grade and Products – Application wise, there are wide ranges of product of carbon steel, high strength low alloy steel, tool steel grade of long, flat and forged product in different steel grades which have a wide range of applications in the mining industry for durability as well as various properties as inexpensive. Temperature and corrosive resistant properties of steel help in withstanding rough and abrasive mining environments. The quality of steel has to be high quality products to endure the above said scenarios..

Tools like Top hammers, tools, demolition equipment, drill rigs, mining support equipment, grinding media, mining screens, fluidized bed boilers, pumps, heat exchangers, as well as heavy mining machinery such as mass excavators, bulldozers, shovels, and crushers all have to rely on the material properties of steel.Steel grades that are regularly used and deemed the top series from each type include Carbon steels: A36, A529, A572, 1020, 1045.

### Carbon Steel Gradecommonly used (presence of elements nominal)-

A36 consists of carbon (C) content 0.25 – 0.29%, Copper (Cu) content 0.20%, Iron (Fe) content 98.% Manganese (Mn) content 1.03 percentage, Phosphorus (P) content 0.04 percentage, Silicon (Si) content 0.280 percentage and Sulfur (S) content 0.050 percentage.

**A529** carbon steel, commonly used in construction, is a low-to-medium-carbon steel containing varying amounts of C. Mn, Si, P & S and Cu. It offers moderate strength and is suitable for structural applications where high strength is not a primary requirement.



**Common Mining Tools Manufacture from Steel** 

**ASTM A572** steel plate is a popular grade of highstrength low-alloy (HSLA) steel that is typically used in structural applications. A572 steel contains chemical alloys that enhance the material's hardness and ability to bear weight, and this material is lightweight relative to steel grades with similar compositions..

**AISI 1020** as Principal Design Features is one of the very commonly used plain carbon steels. It has a nominal C 0.20 and Mn 0.5..

AISI 1045 steel is defined as medium carbon steel which has 0.43%-0.5% Carbon.It offers good weldability, good machinability, high strength and impact properties,but low in hardenability because of lack of suitable alloying elements,but it can obtain surface hardnesses 54-60HRC after flame or induction hardening.

### Alloy & Special Steels used as Hardened & Tempered Condition -

AISI 4130 High strength low alloy grade Cr-Mo, C 0.25. Si 0.25,, Mn 0.65. Cr 1.05, Mo 0.20 S & P 0.035 max, Hardness – 217 (Brinell scale) – 95 (Rockwell B), Ultimate Tensile trength – 540 MPa., Yield Tensile Strength – 460 MPa., Modulus of Elasticity – 205 GPa., Machinability – 72% (in annealed state)

AISI, 4140 Med C high strength low alloy grade C 0.42, Si 0.25, Mn 0.65Cr 1.05, Mo 0.20 S & P 0.035max., Tensile Strength: Typically ranges between 655-740 MPa,Yield Strength approximately 415 MPa,Elongation: Around 25.7%,Hardness: Brinell hardness of around 197, machinability in annealed cond 45%.

**AISI 4150** C 0.50, Si 0.25, Mn 0.65, Cr 1.05, Mo 0.20, S & P 0.035 max

AISI 4340 High strength Low alloy Cr-Mo-Ni gradeC 0.40, Mn .65, Si 025, Cr 0.75, Mo 0.37, Ni 1.35, Tensile strength 730MPa, Yield Strength 380 MPa, Elongation 20% Hardness 197

AISI 9310, Low C, Ni, Cr, Mo grade C 0.10, Mn 0.65, S & P 0.035 max, Si 0.25, Ni 3.0, Cr 1.20, Mo 0.10, TS 820MPa, YS 440MPa, Elongation 17.3%,Hardness 241

AISI 52100. (Ball bearing Grade) C 0.9-1.2, Si 0.25, Mn 0.65, S & P 0.035 max, Cr 1.0-1.6

Stainless steels: 304 (Ni-Cr), 316 (Ni-Cr-Mo), 410 (C 0.15, Cr 11.5-13.0), and 420 (C above 0.15. Cr 12.0-14.0)

**Tool steels:** D2 (High C High Cr), H13 C 0.35, Cr 5.0, Mo 1.5, V 1.0), and M2.(C 0.85-1.0, Cr4.0, Mo 5.0, V 2.0)

Steel Products used in Common Mining Method - Surface Mining which is best suited to extract minerals that are close to the surface of the earth, Underground mining (or subsurface mining), Placer mining -Unlike hardrock mining, which extracts veins of precious minerals from solid rock, placer mining is separating heavily eroded valuable minerals like gold and or gravel In-situ mining – This simply means "in position", and in different contexts the term can refer to different processes.



**Surface Mining** 



**Placer Mining** 

Effect of Alloying Elements in Steel used for Mining Activities- Increase of Carbon content increases its yield point and tensile strength reducing ductility and impact. Meanwhile, too much carbon content will reduce the weldability. Silicon significantly increases the elastic limit, yield point and tensile strength of steel, but like carbon, the weldability of steel would decrease by adding too much amount of silicon. Manganese, as good deoxidizer, and desulphurization in the steelmaking process improves strength and hardness improving the hardenability of steel and the hot processing performance.

Surface Smoothness of mining equipment – This aspect is to be seriously considered for life span of equipments specially coming in contact wear resistance for applications like the truck bodies, conveyor belts, and fan blades, surface smoothness is critical for such equipment tfor abrasion in the surface because smooth surface can ensure uniform wear as well as bending radius, which can provide a precise bending accuracy.

Hardness Variations in material in equipment -The core hardness value affects the lifetime of the wear parts, for example, as wear occurs and new material is exposed, if the core hardness value of the steel plate is higher, the wear rate will be minimized compared to the steel plate with a low core hardness value likely to reduce the service life of the parts..



**Activities in Mine Using Steel Equipments** 

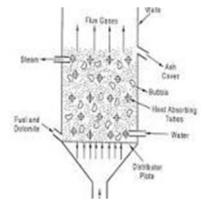
Steel Products – Besides different components, hot rolled bars, cold worked bars, hard chrome plated bars, and seamless hot rolled and cold worked tubes. Plate, forged steel products in correct specification are used in the manufacture of top hammer and down the hole tools, drill rigs, demolition equipment, mining support equipment and screens as well as grinding media. Stainless steel is specifically used for mining screens, fluidized bed boilers, pumps, heat exchangers, vessels, pipes, tanks, structural components and cathode plates. This is because it does not rust and

therefore is more suitable for these applications. Due to its smooth and tough properties, stainless steel is a good choice for workbenches as well as for storage of substances without possibility of contamination.

**Vital Steel Components in Mining** - Important components in mining and mining equipments are Wear Resistant Rock Bolt for hole mining as they are drilled into holes in the roofs or walls of tunnels in order to prevent movement in the rock formations providing support for the tunnels.



Wear Resistant Rock Bolt







Mining Screen

Steel can survive severe and abrasive mine settings, which is why it is used to make tools, drill rigs, demolition equipment, grinding media, mining screens, fluidized bed boilers, pumps, heat exchangers, vessels, pipes, tanks, and cathode plates. Steel is the primary material used to construct large mining equipment such as bulldozers, shovels, and crushers. Structural Steel and stainless steel are used to build most of the mining infrastructure. Steel products for most advanced equipments should able to withstand harsh environments and have longer life span.

Grinding balls used for grinding mill to pulverize mineral resources in mine are manufactured by high-carbon steel.

High-strength plates used in mine are also produced from high-strength steel, which is thought to be of a higher grade than regular steel.

The mining operation as a whole depends on high quality steel products satisfying the necessary technical standards for strength, toughness, and flexibility must be present in any underground my working.

**Conclusion** – Mining equipment should be of high strength, wear and tear resistat with abrasion resistance in all the steel equipments needed in mining activities. The requirements for steel used in mining applications are not only unique but also challenging in the tough conditions of mine for which steel is the best suited and perfect material in mine activities with its properties in the equipments used successfully for Excavators, Crushers and Bulldozers, Mining and earthmoving machinery, Liners and structural elements for buckets, Dump Truck bodies, Crushing and pulverizing equipment, Conveyor belts, Fan blades, Scrap presses, Paving moulds

|   |                             |   | _                             |  |   |  |  |  |  |  |   |
|---|-----------------------------|---|-------------------------------|--|---|--|--|--|--|--|---|
| back  | ŧ                           | Max                                     |                               | 51   | 4   | 15   | 2  | ×  | Ş  | 8  | =   |
| Pay I   | Pay back<br>Month<br>Min Ma |   |                               |  | 5 N   |  | +  | so.  | 5  | 907  | e.1   |
| Annual<br>Monstary<br>Saving                      | INR Lakhs                   | Max                                     |                               | 5  | ŝ   | F  | 113,   | ŧ  | 24   | £  | 쿠   |
| Anr<br>Man<br>Say                                 | INRI                        | Min                                     |                               | <b>≻</b> -   | 1   | 4  | 101  | ை  | ð  | <i>a</i> :   | 1   |
| Unit rate of<br>Electricity                       |                             |   |                               |  |   |  |  | Rs 774Mh   | Rs 7(Mh  | Rs // Wh   | Rs 10.kg<br>(Cast)<br>Rs //k//h<br>(Elecricity)         |
| ater tiell  | of Fuel                     |   |                               | Rs 107 og<br>(Coal)  | 76 107 49<br>(Coal)                               | 3s 10/ eg<br>(Coalt  | Ra SGAn<br>(FO)<br>Ramass)<br>(blamass)                                      |  |  |  |   |
|   | Fuel Type                   |   |                               | Pruverized<br>coel   | Pulverized<br>coal                                | Fulverized<br>cost   | Furnace Cil<br>(beselfra;)<br>(poet<br>(poet<br>on;)<br>on;                  |  |  |  |   |
| ology<br>ng                                       | khs                         | KeW                                     |                               | ń.   | ń;  | ω.   | 150  | 35<br>2  | 3  | æ  | 0.  |
| Technology<br>Pricing                             | INR Lakhs                   | Min                                     |                               | no   | ŀ-  | 2  | 123  | <b>P</b>   | 8  | ф<br>1   | 9   |
|   | 214                         | Max                                     | 60                            | 787  | 555   | 336  | 7278   | 171  | 275  | 1/1  | 281   |
| Annual GHG<br>Emission<br>Reduction               | 1C02ly                      | Min                                     | 11180                         | 223  | 335   | 112  | 7276   | 11)<br>(1)   | 171  | 1.12   | 146   |
| Variable Factors                                  | for<br>Energy Savings       |   |                               | Fuel quality:<br>matatal of<br>pulverizer                    | Fuel quality                                      | Sufficiant time for<br>burning<br>Proper nitking of<br>Air and fualt<br>To attain Ignition<br>temperature  | Calorifio valua of<br>biomass. Fumace<br>design: proJucer<br>gas tempersture | Mill Layou: Type<br>of Roling Stand  | Mill Layou, Type<br>of Rolling Stand   | Mill Layaur;<br>Avsilable Space;<br>Product Types  | Mill Layou:<br>Available Space;<br>Product Types        |
|   | ~                           | кéМ                                     |                               | 141  | 5   | 02   | 284  | <del>2</del>   | 8  | ą:   | 9 <del>0</del>  |
| Energy Saving<br>Potential                        | TOE                         | 200 20 20 20 20 20 20 20 20 20 20 20 20 |                               | 8  | 8   | 7  | ¢  | ÷  | ಸ  |  |   |
| Raferance for<br>Energy<br>Saving<br>Calculations |                             |   |                               | Armust<br>production<br>33000-ty                             | Armust<br>production<br>36000 try                 | Amusi<br>protucion<br>35000 try  | Anuel<br>Protucion<br>72000 Ly   | Amual<br>Pretuction<br>33000 try   | Armuel<br>Protozion<br>36000 by  | Armist<br>Production<br>33000 ty   | Arnual<br>Protuction<br>33000 try                       |
| Other Advantage                                   |                             |   |                               | Ernarced i'e of puvertaer.<br>Ocraisient aulvertzing of coal | E manced refraction life;<br>Improved computition |  | Vetzano arrission; Elininalizn<br>of fossil fuel                             | Recursof Friction and Tongue;<br>Longer bearing life and less<br>Maintenance | Reduced Entrion and Tonqua;<br>Reduced Jane Loade; Longua<br>Maintenance       | Recursed Externitines; Higher Mill   | A r.f.vel Ration Control;<br>Controlled Furnace Draught |
| Savings<br>Type                                   |                             |   |                               | Themal   | Themai  | Thormal  | Thermal  | Electrica  | Electrical   | Electrica  | fog.  |
| Potential   |                             | Average                                 |                               | 4<br>10  | TT  | 2  | ن<br>ن   | 7  | ເດ<br>ພັ   | Ŧ  | 4   |
| Energy Saving Potential                           | ~                           | Max                                     |                               | 1~   | ι.  | C C  | en   | un.  | e.   | -  | 2   |
| Energy  |                             | Min                                     |                               | ev   | 671   | +  | en   | 77   | ы.   | er:  | <b>F</b>  |
| Sector  |                             |   | sumation                      | RN   | Ma  | RM   | NN .   | RM   | RM   | RN   | RM  |
| Technology  |                             | Q.                                      | Energy Efficient<br>Pulvanser | Coal Drying System   | Switt Burner for<br>Pulveriset Coal<br>Firing     | Replacement of<br>Furnace Of finad Ra-<br>neaung Furnace<br>With Energy Efficient<br>Biomass based<br>producer gas finad<br>Ro-heating furnace<br>(mun 15 tph) | Anti Friction Roller<br>Besthogs in Rolling<br>Mill Strands                  | Universal<br>Cocultrg/Spindles<br>In Rolling MII<br>Strands                  | Y-Tab erfitting<br>Tabla-Rapeatere in<br>Rolling Mill for<br>Material Transfor | Combustion Air<br>Blower with Enlergy<br>Efficient Kroon &<br>Vistrable Frequency<br>Drive |   |
| SI. No.   |                             |   |                               | en   | F>  | ÷  | us.  | ε  |  | Ð  |   |

|   |                          |                             |  |  |   |  |  |   |   |   | _   |  |
|---|--------------------------|-----------------------------|--|--|---|--|--|---|---|---|---|--|
| Pay back  | Month                    | Max                         |  | ( <del>)</del>   | <del>4</del>                                      | -11  | 8  | 8   | ଷ   | n   |   | r  |
| Payl  | Ŵ                        | Min                         |  | 10<br>10   | ₽<br>₽  | 5  | ÷  | 2   | 2   | 2   |   | ~  |
| Annual<br>Monetary<br>Saving                            | INR Lakhs                | Max                         |  | ÷  | é   | 1306   | 5  | 5   | ŝ   | R   |   | 53   |
| Annual<br>Monetary<br>Saving                            | INRL                     | Min                         |  | ъ  | a   | 025  | <b>1</b> 5   | æ   | ~,  | ន   |   | ¢  |
| كم حاجه فأحال   | Unit rats of Electricity |                             |  | Re TAVAN   | Rs TRYAN  | Rs 7700h   | Rs 7kVA  | Rs 7.4/Mh   | Rs 7kMh   |   |   |  |
| alta mete   | of Fuel                  |                             |  |  |   |  |  |   |   | Rs 55 /<br>Litra (FO)   |   | Rs 13 / kg<br>(Coal)   |
|   | Fuel Type                |                             |  |  |   |  |  |   |   | Fumace 01   |   | Coal:<br>Furnaco Ol:<br>Natura Gas   |
| logy<br>ng  | khs                      | Max                         |  | 22   | ų   | 350  | ÷  | ន   | r   | 9   |   | 2  |
| Technology<br>Pricing                                   | INR Lakhs                | Min                         |  | 6  | ю.  | R  | 8  | 90  | co  | n   |   | r-   |
|   | à                        | Max                         | 5  | 4  | en  | 1534   | 238  | 341   | Ç.  | ŝ   |   | 52<br>20   |
| Annual GHG<br>Emission<br>Reduction                     | KCO2I/                   | Min                         | 11163  | 8  | ж.  | 1095   | E.   | 505   | 3   | ន   |   | 3  |
| Variable Factors  | for<br>Energy Savings    |                             | _  | Motor Type:<br>Contro  | Compressed air<br>delivery line                   | Mil Laycut<br>Product Type;<br>Available Space                           | Mutor efficiency<br>dices  | Mill.Layo.d; Level<br>of autometion                                   | Mil Layout, Level<br>of automation  |   |   | Automation level   |
| wing<br>al  | _                        | Max                         |  | ÷.   | I   | 1733   | 28   | 32  | <del>ن</del>  | 3   |   | <u>ة</u>   |
| Energy Saving<br>Potential                              | TOEly                    | Min                         | 2018   | -  | च   | 1102   | <del>çi</del>  | 8   | r-  | ş   |   | 10,  |
| Reference for<br>Enorgy -<br>Saving -<br>Galculations - |                          |                             |  | Arnual<br>Production<br>26000 try                                      | Arnual<br>Protuction<br>36000 Ly                  | Arnual<br>Production<br>132000 ty  | Arrual<br>Production<br>26000 try                                  | Amuel<br>Procuction<br>72000 try                                      | Amuel<br>Protoction<br>72000 ty   | Arnual<br>Protocion<br>3600 ty  |   | Amual<br>protuction<br>38000 try   |
| Other Advantage   |                          |                             |  | Electical Optimum Waar Consumption:<br>Becar Tempering of products     | Lover Downline; Baller<br>Compressed Air Delivery | Lower Downtitro; Enhanced<br>Mill Utiliza; on; Increased<br>Productivity | Electrical Looke Downline; Increased<br>Motor Life                 | Lower Downinw, Increased<br>Mater Speed; Increased Mil<br>Utilization | Electrical Lower Downthre, Increased<br>Matur Speed; Increased Mit<br>Utilization | Roeuced Scale Loss: Better<br>Combustion; Enhancen 1 anne<br>staality |   | Proper temperature across the fundood:<br>Maintains correct Lundood<br>Maintains correct Lundood<br>Maintains correct Lundood<br>Air Fuel Rauo eads to proper compartion |
| Savings<br>Type   |                          |                             |  | Electroal  | Elacifical  | Electical  | Elschical  | Electrical  | Electrical  | Thermal   |   | Themai   |
| otentlal  |                          | Average                     |  | 3.5  | <u>ب</u>  | 8.5<br>2.5   | ora  | 4   | 1.5   | 2.5   |   | 9.6  |
| Energy Saving Potential                                 | 25                       | Max                         |  | ۵  | ~   | 6  | ~  | in .  | cu  | e9  |   | w  |
| Energy  |                          | Min                         |  | ы  | -   | r-   | ιC   | w   | -   | 5   |   | ю.   |
| Sector  |                          | sumulian                    | RM   | 22   | Ma  | RM   | RM   | RM  | NA I  | RM  | RM  |  |
| Technology  |                          | Baseline Energy Consumption | Instalation of<br>Energy Efficien:<br>Pumps with VFD | Erlengy Efficien.<br>Screw Compresson<br>win Permanent<br>Magnet Motor | Housinglass Mill<br>Sorards (min 25 tpt)          | Energy Efficien:<br>motors   | Provision of IR<br>Bensors for Matchia<br>Movement (min 15<br>tph) | Dry Trype Stanter for RM<br>Silo Ring Motor (min<br>'5 tph)           |   | Heating & Pumping   | Licuid and Gaseous RM<br>Fuci Ratio<br>Control ers<br>(Retioords) |  |
| SI. No.   |                          |                             | z,   | ₽  | ÷   | 5  | <del>ت</del>   | ₹.  | ÷   | 9   | t <del>.</del>  |  |

## SUSHIL'S SUSHIL ELECTRICALS

AN ISO 9001 : 2008 CERTIFIED CO.

www.jindaltransformers.com

Works & Office : F-9, Phase-VII, Focal Point, Ludhiana - 141 010 (Pb.) INDIA Tel. : 0161 - 2676733, 2677822 Mobile :+91 - 98140 - 21233 E-mail : info@jindaltransformers.com, sushilelectricals@yahoo.com



Scrap Lifting Circular Electro Magnet - PLC Controlled



Ladle and Sintering Preheater with Bottom Heater



Automatic Servo Voltage Stabilizer & H.T. Transformer

Heavy Duty Punch Grid Resistance Box

Manufacturer & Exporter of Scrap Lifting Circular Electro Magnet PLC controlled, Heavy Duty Elliptical Electro Magnets, Billets & Bar Lifting Rectangular Electro Magnets, Automatic Servo Voltage Stabilizers, Silicon Power Rectifiers, IGBT Base Rectifiers, Ladle & Sintering Preheater with Bottom Heater, Power & Distribution Transformers and Heavy Duty Punched Grid Resistance Box etc.

### **PRODUCT RANGE**

AIKOH

CHEMICALS

- > Fluxes
- > Granular Fluxes
- > Tablet Grain Refiner
- Tablet Degasser & NT Based
- Master Alloy Ti, B
- Mag Remover
- > Phosphoreus Copper
- Coating G.D.C.
- > Die Release Agent H.P.D.C.
- > Plunger Lubricant
- Copper & Brass Fluxes
- Teeming Compound
- Fluxes of Copper, Brass, Lead, Mg , Ferrous & Non Ferrous Metal

### **ABOUT US**

- Long Term Support
- Strong R & D
- Prompt Delivery
- > Consistent Quality
- > 80 Years of Experience
- > Export to More than 25 Countries
- Technical Collaborations with M/s Aikoh Co. Japan
- Sales & Distribution with M/s JS Chemical INC, USA
- Technical Collaborations with M/s NTC Japan



A-2, INDUSTRIAL ESTATE, PARTAPUR, MEERUT - 250 103 INDIA

cl. :0121-2440636, 0121-2440641, 1-91-7302000869, Fox : 1-91-121-2440644 E-imail: info@sqruqikah.com, customer.support@sqruqikah.com, Website :- www.sqru.co.in





21

Village: Moraiya, Taluka: Ser and, Dist: Ar medahad - 382 213, Gujarat, India.


transformerindia.com

# THE DON OF DUCTILITY









### NEW!!! HANDBOOK ON INDIAN SECONDARY STEEL SECTOR (a directory of units producing steel through electrical route)

### Broadly Covered the following Parameters:

| Segment covered:        | Electric Arc Furnace, Electric Induction Furnace, Rolling<br>& Re-Rolling Mill, Sponge Iron and Ferro Alloy units |
|-------------------------|---|
| Distribution of Units:  | State-wise  |
| Details Covered:        | Name of Unit, Factory Address, office Address,  |
|                         | Director/ Contact Person with Name, Phone, Mobile   |
|                         | No., Email Ids etc.,  |
| Additional Information: | Consultants, Equipment Manufacturers, Experts from  |
|                         | individual sector   |
|                         |   |

Details of on line payment is given below :

Claim your copy today:

**Contact:** 

| Yes Bank | : | G.F., D. Mall, Netaji Subhash Place |
|----------|---|-------------------------------------|
| A/c No.  | : | 018494600000338                     |
| IFSC     | : | YESB0000184                         |

All India Induction Furnaces Association 504, Tower-1, Pearls Omaxe, Netaji Subhash Place Pitampura, Delhi - 110034 Mob : 9810410186 Email: aaiifa6@gmail.com; web: www.aaiifa.org

Note: Price of Handbook Rs. 20,000/- exclusive of GST with effect from 1st April 2023



"The most preferred Steel Plant maker up to 1 Million Ton / Annum"



### **Induction Melting Furnace**



### Ladle Refining Furnace



### **Continuous Casting Machine**



### **Rolling Mill**

Toll free # 1800-257-7400



### Total Solution for High Quality Steelmaking through Melting-Refining-Casting-Rolling

State-of-the-art Digital inverter technology through Fibre Optic Communication (DiFOC) system in Power Supply Units up to 40,000 KW coupled with Ultra-efficient furnace up to 80 ton capacity.

### 40 MW / 80 ton

ERF<sup>®</sup> (Electrotherm Refining Furnace) with ELdFOS<sup>®</sup> technology, a special metallurgical equipment for carrying out de-phosphorization and de-sulphurization in the same equipment.

### 10 ton to 200 ton

- Direct rolling of billets
- Enormous metal saving due to reduced scale loss
  - Substantial energy saving
  - Reduced material handling
  - Improved yield from rolling mill
  - Enhanced productivity of plant
  - Environment friendly
    - Higher profitability

#### 80 mm to 400 mm

- Highly advanced and proven European Technology to maximize production, manufactured in India
  - Renowned and acclaimed technical as well as OEM partners
    - Wide range of supply from conventional to the most advanced equipment
  - Proven competency in efficient handling of green field, brown field or revamping projects
  - Higher productivity / yield
  - Superior product quality

### Compact Mill for Bar & Wire-Rod, Structural and Narrow Strip Mill

#### ELECTROTHERM® (INDIA) LIMITED

72, PALODIA, (VIA THALTEJ) AHMEDABAD, GUJARAT- 382 115, INDIA Phone: + 91 2717- 660 550, Email: mkt@electrotherm.com Website: www.electrotherment.com

